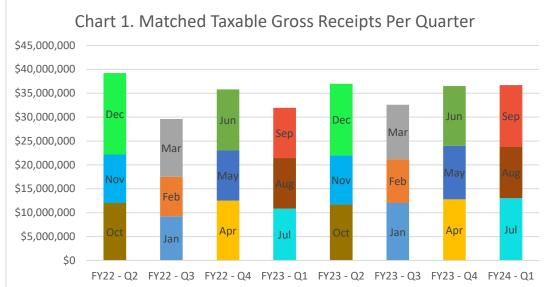
Quarterly Economic Summary

Guadalupe County

Released: February 2024



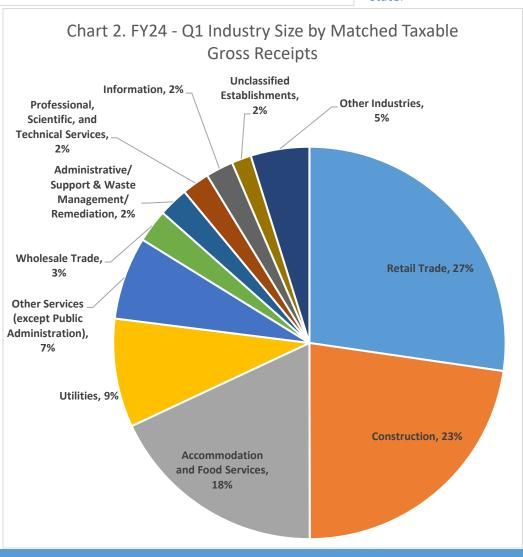
Prepared by: Joel Salas, Economist



In the first quarter of FY24, 28 of 33 counties year-over-year economic growth, with 9.1% growth statewide in matched taxable gross receipts (MTGR). State gross receipts increased from the fourth quarter of FY23, bringing it to the highest ever quarterly total in MTGR for the state.

Guadalupe County's matched taxable gross receipts (MTGR) increased by nearly \$205K, or 0.6%, from Q4 FY23 to Q1 FY24, as seen in Chart The amount reported during Q1 FY24 (\$36.7M) was \$1.8M larger than the eight-quarter average (\$34.9M). As seen in Chart 2, the largest industry as a percentage of total MTGR was retail trade industry, which accounted for 27% of the total MTGR during Q1 FY24. Last quarter the industry accounted for 28%.

Matched Taxable Gross Receipts (MTGR) are the best tax data available to show underlying economic activity. The data collection process matches tax payment with reported receipts for each taxpayer by industry.



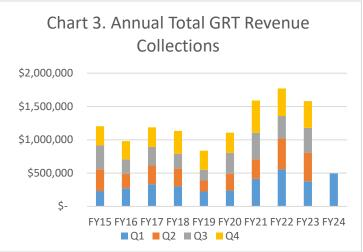
Quarterly Economic Summary Guadalupe County

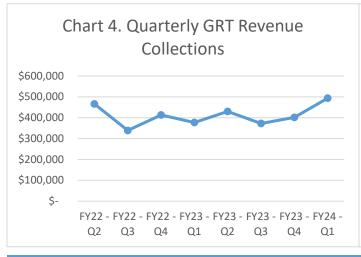


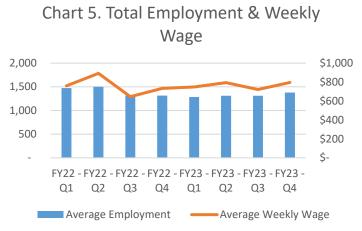
Table 1. Matched Taxable Gross Receipts by Industry												
Industries		FY23 - Q1 FY24 - Q1				Growth	Year over year Change					
Accommodation and Food Services	\$	6,545,348	\$	6,615,679	\$	70,331		1%				
Administrative/Support & Waste Management/Remediation	\$	895,567	\$	899,557	\$	3,990		0%				
Agriculture, Forestry, Fishing, and Hunting	\$	60,013	\$	119,420	\$	59,407		99%				
Arts, Entertainment, and Recreation	\$	34,886	\$	11,608	\$	(23,278)		-67%				
Construction	\$	5,260,711	\$	8,304,702	\$	3,043,991		58%				
Educational Services	\$	18,946	\$	46,909	\$	27,963		148%				
Finance and Insurance	\$	34,364	\$	42,404	\$	8,040		23%				
Health Care and Social Assistance	\$	394,410	\$	472,705	\$	78,295		20%				
Information	\$	824,479	\$	830,611	\$	6,132		1%				
Management of Companies and Enterprises	\$	193	\$	-	\$	(193)		-100%				
Manufacturing	\$	212,099	\$	415,861	\$	203,761		96%				
Mining, Quarrying, and Oil and Gas Extraction	\$	32,687	\$	-	\$	(32,687)		-100%				
Other Services (except Public Administration)	\$	2,229,311	\$	2,500,301	\$	270,990		12%				
Professional, Scientific, and Technical Services	\$	410,735	\$	834,932	\$	424,197		103%				
Public Administration	\$	38,395	\$	20,982	\$	(17,412)		-45%				
Real Estate and Rental and Leasing	\$	632,174	\$	465,328	\$	(166,846)		-26%				
Retail Trade	\$	9,710,154	\$	9,995,527	\$	285,372		3%				
Transportation and Warehousing	\$	280,209	\$	174,600	\$	(105,609)		-38%				
Unclassified Establishments	\$	535,162	\$	591,952	\$	56,790		11%				
Utilities	\$	3,110,965	\$	3,278,890	\$	167,924		5%				
Wholesale Trade	\$	646,178	\$	999,430	\$	353,252		55%				
All Industries	\$	31,941,527	\$	36,697,594	\$	4,756,066		15%				

Table 1 shows that all but six industries reported a year-over-year (YOY) increase. The largest increase came from the construction industry, which posted a YOY increase of \$3M. The largest decline came from the real estate and rental and leasing industry, which posted a YOY decrease of \$167K.

The amount of quarterly gross receipts tax (GRT) collections during Q1 FY24 (\$494K), as seen in Chart 4, is an increase of \$92K, or 22.9%, as compared to Q4 FY23. The amount collected during Q1 FY24 is \$82K more than the eight-quarter average (\$412K).

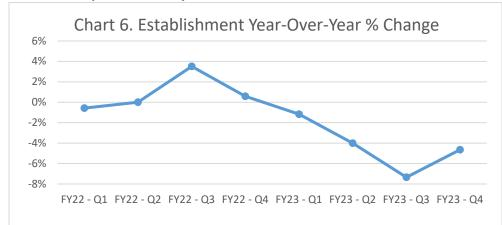






Quarterly Economic Summary Guadalupe County





An establishment, as used in the QCEW and subsequently Chart 6 and Table 2, is an economic unit, such as a farm, factory, or store, which produces goods or provides services at a single physical worksite and engaged, predominantly, in one type of economic activity.

Gross Domestic Product (GDP) is the value of all goods and services produced in an area. The percentage that GDP grew (or shrank) from one period to another is an important indicator as to how the economy is performing. Table 2, below, shows the percentage of GDP each industry accounts for in the total GDP, in a specific county and the state. The chart also compares the county to the entire state of New Mexico, by showing the impact of specific industry sectors on the county's GDP compared to that of the whole state.

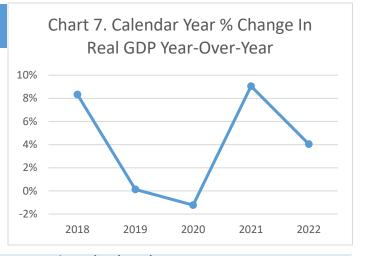


Table 2. Historical Glance: 2022 Gross Domestic Product by Industry											
Industry	2022		Industry % of Total	2021-2022 Growth	YOY % Change						
Accommodation and Food Services	*		*	*	*						
Administrative/Support & Waste Management/Remediation	*		*	*	*						
Agriculture, Forestry, Fishing, and Hunting	\$	9,422,000	5.61%	\$ 629,000		7%					
Arts, Entertainment, and Recreation	*		*	*	*						
Construction	\$	1,113,000	0.66%	*	*						
Educational Services	\$	8,000	0.00%	\$ 2,000		33%					
Finance and Insurance	*		*	*	*						
Health Care and Social Assistance	\$	11,558,000	6.89%	\$ (530,000)		-4%					
Information	*		*	*	*						
Management of Companies and Enterprises	*		*	*	*						
Manufacturing	\$	40,000	0.02%	\$ 22,000		122%					
Mining, Quarrying, and Oil and Gas Extraction	*		*	*	*						
Other Services (except Public Administration)	*		*	*	*						
Professional, Scientific, and Technical Services	*		*	*	*						
Public Administration	\$	39,606,000	23.59%	\$ 6,279,000		19%					
Real Estate and Rental and Leasing	\$	18,307,000	10.91%	*	*						
Retail Trade	\$	21,174,000	12.61%	\$ (3,574,000)		-14%					
Transportation and Warehousing	\$	23,323,000	13.89%	\$ 2,194,000		10%					
Utilities	\$	18,878,000	11.25%	\$ 16,074,000		573%					
Wholesale Trade	*		*	*	*						
All Industries	\$	167,866,000		\$ 6,517,000		4%					
*Not also as to a social displacement of a soft dential information											

*Not shown to avoid disclosure of confidential information

⁻This historical look at GDP data represents the most recent county GDP data available

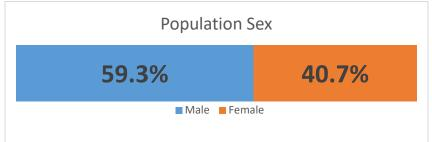
Quarterly Economic Summary Guadalupe County

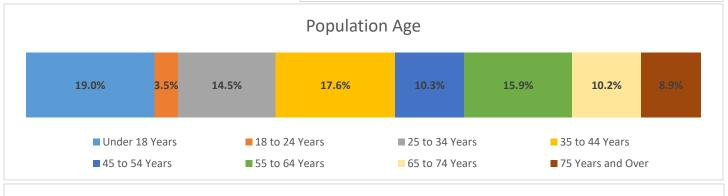


Population

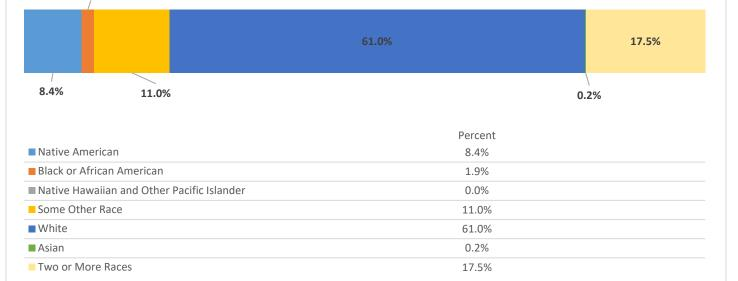
4,465

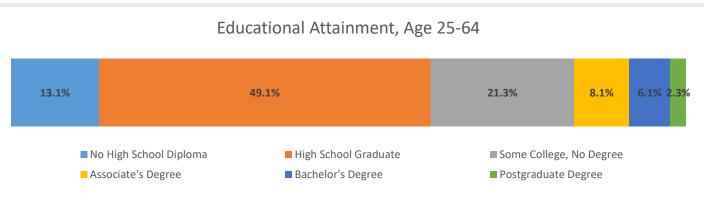
1.9%





Race





Page 4 Source: JobsEQ - American Community Survey 2021 5-year estimates, unless noted otherwise